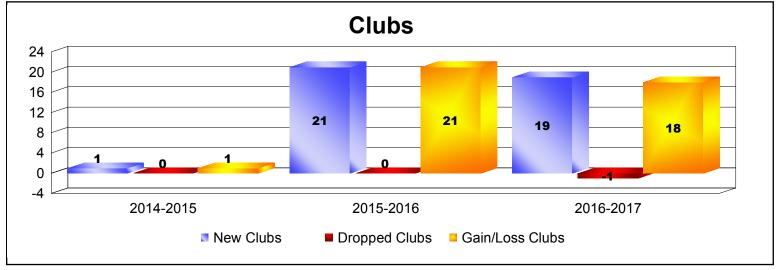
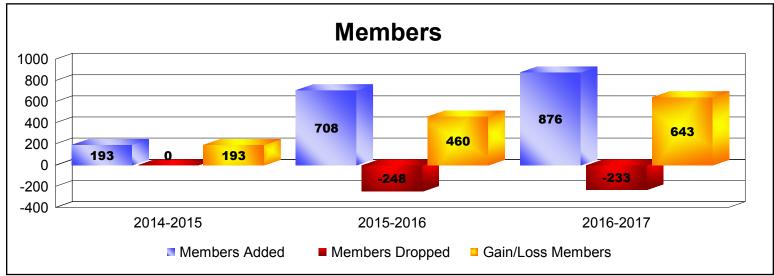
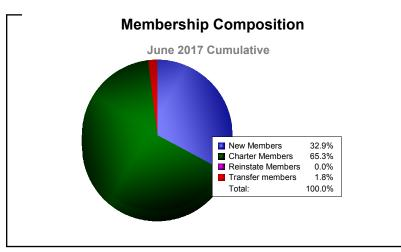
District 392

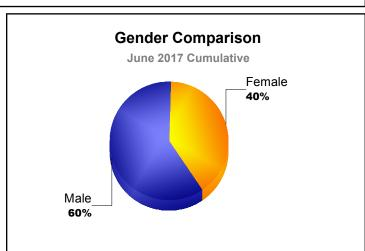
As of June 2017 Cumulative

Year	New Clubs	Dropped Clubs	Gain/ Loss Clubs	New Members	Charter Members	Reinstate Members	Transfer Members	Total Member Added	Total Members Dropped	Gain/ Loss Members
2014-2015	1	0	1	0	193	0	0	193	0	193
2015-2016	21	0	21	66	642	0	0	708	-248	460
2016-2017	19	-1	18	288	572	0	16	876	-233	643
Average	14	0	13	118	469	0	5	592	-160	432









MBR0065 Page 1 of 1 7/21/2017 12:52:17PM